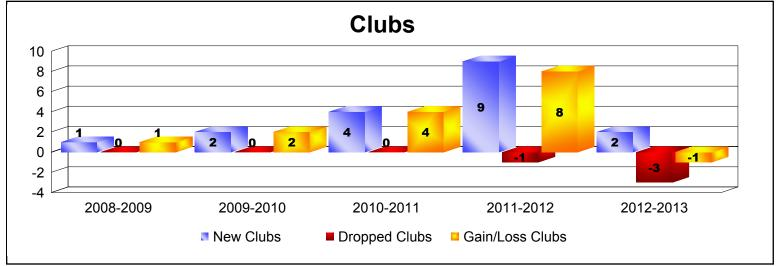
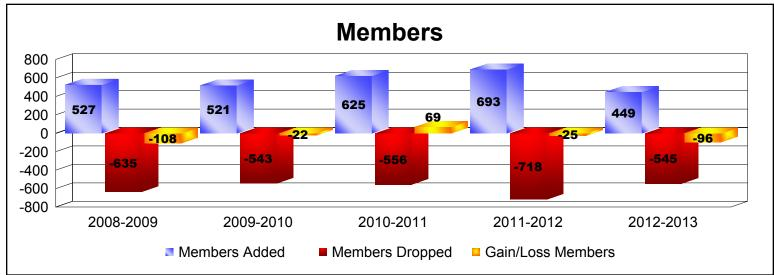
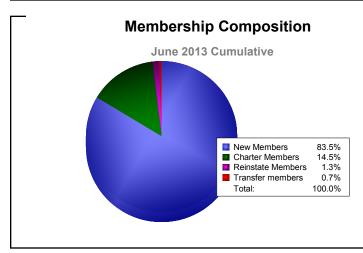
District 356 F

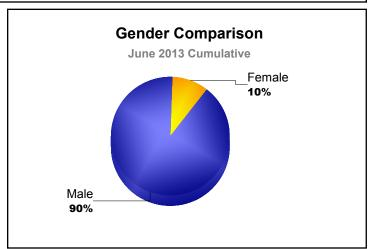
As of June 2013 Cumulative

Year	New Clubs	Dropped Clubs	Gain/ Loss Clubs	New Members	Charter Members	Reinstate Members	Transfer Members	Total Member Added	Total Members Dropped	Gain/ Loss Members
2008-2009	1	0	1	473	32	20	2	527	-635	-108
2009-2010	2	0	2	378	105	13	25	521	-543	-22
2010-2011	4	0	4	509	103	11	2	625	-556	69
2011-2012	9	-1	8	398	275	17	3	693	-718	-25
2012-2013	2	-3	-1	375	65	6	3	449	-545	-96
Average	4	-1	3	427	116	13	7	563	-599	-36









MBR0065 Page 1 of 1 9/12/2013 11:20:28AM